IQEQ

# IQ EQ Global Bond Fund

# Monthly Factsheet May 2025

# Key Facts (at 31st May 2025)

Inception	12/12/2014
Aum	88.7 million
Legal Status	UCITS
Number Of Holdings	96
Benchmark	JPM Global Bond Index
Dealing Day	Daily - All orders must be received by 16.00 p.m. (Irish time) one Business Day immediately preceding the relevant Dealing Day.
Registered For Sale	IE
Share Classes	A
PRIIPs Ongoing Charge <sup>2</sup>	0.63%
Share Class Currencies	EUR
Initial Charge	0%
Portfolio Monogomon	t Teem

Portfolio Management Team



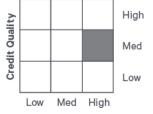
Oliver Sinnott Portfolio Manager BSc, HDip, Econ, MA, IFID Industry Start: 2006 IQ-EQ Start: 2006

Declan McNamara Portfolio Manager BA, HDip Fintech, MSc Industry Start: 2014 IQ-EQ Start: 2018

The Fund is actively managed and is not managed in reference to a benchmark, however the Fund's performance may be measured against the JP Morgan Global Bond Fund. The Fund does not operate any form of target to outperform a benchmark index

#### Morningstar Style Box™

Interest Rate Sensitivity



Source: IQ-EQ and Morningstar as at 31/05/2025

#### Fund Objective<sup>1</sup>

The aim of the IQ EQ Global Bond Fund ('the Fund') is to provide investors with income and appreciation through a combination of interest income, capital appreciation and currency gains by investing in global fixed income securities.

This Fund is managed by IQ EQ Fund Management (Ireland) Limited ("IQ-EQ") (formerly Davy Global Fund Management Limited).

Figure 1: Performance for IQ EQ Global Bond Fund as at 31st May 2025



Source: IQ-EQ and Northern Trust. Performance chart refers to IQ EQ Global Bond Fund A Acc (€) net of fees.

#### Table 1: Performance for IQ EQ Global Bond Fund (Net of Fees as at 31 05 2025)<sup>3</sup>

IQ EQ Global Bond Fund A Acc (€)	134.57	-0.9%	-1.0%	0.5%	-1.0%	-2.8%
JPM Global Bond Index (€)	-	-0.9%	-0.6%	0.8%	-0.8%	-2.7%

# Table 2: Calendar Year Performance (Net of fees)<sup>3</sup>

IQ EQ Global Bond Fund A Acc (€)	-0.4%	3.0%	-14.5%	-3.4%	6.0%
JPM Global Bond Index (€)	-0.2%	3.5%	-14.0%	-3.1%	4.9%

Source: IQ-EQ and Bloomberg net of fees

The Fund was launched on 12th December 2014 as the Davy Global Bond Fund. It was renamed the IQ EQ Global Bond Fund on 1st May 2024. The past performance chart reflects past performance data relating to the Davy Global Bond Fund (non-UCITS) which merged with the Davy Global Bond Fund (UCITS) (the "Merger"). Prior to the Merger, when the Fund was not authorised as a UCITS, the investment policy, strategy and portfolio composition were largely the same. In the circumstances, the past performance data included in this document are believed to be an appropriate reference for investors. The Davy Global Bond Fund D Share Class was established on 20th June 2022.

Warning: Past performance is not a reliable guide to future performance. The value of your investment may go down as well as up. This product may be affected by changes in currency exchange rates. This is a marketing communication. This is not a contractually binding document. Please refer to the prospectus and to the KID of the Fund and do not base any final investment decision on this communication alone. The fund is actively managed.

SFDR disclosures and fund documents can be found on our website www.iqeq.com/davy-funds-plc

Our Summary of Investor Rights can be found at our website at: https://iqeq.com/wpcontent/uploads/2024/12/November-2024-Update-IQ-EQ-Summary-of-Investor-Rights.pdf

<sup>1</sup> There is no guarantee the Fund will meet its objective.

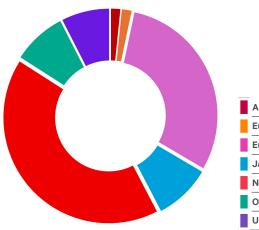
<sup>3</sup> The benchmark index shown above does not include fees or operating expenses and you cannot invest in it.

1M: 30/04/2025 - 31/05/2025 ; 3M: 28/02/2025 - 31/05/2025 ; YTD: 31/12/2024 - 31/05/2025 ; 3YR: 31/05/2022 - 31/05/2025 ; 5YR: 31/05/2020 - 31/05/2025 ;

101: 30/04/2025 - 31/05/2025; 301: 26/02/2025 - 31/05/2025; 11D: 31/12/2024 - 31/05/2025; 31R: 31/05/2025; 31/05/2025; 31/05/2025; 31/05/2025; 31/05/2025; 31/05/2025; 31/05/2025; 31/05/2025; 31/05/2025; 31/05/2025; 31/05/2025; 31/05/2025; 31/05/2025; 31/05/2025; 31/05/2025; 31/05/2025; 31/05/2025; 31/05/2025; 31/05/2025; 31/05/2025; 31/05/2025; 31/05/2025; 31/05/2025; 31/05/2025; 31/05/2025; 31/05/2025; 31/05/2025; 31/05/2025; 31/05/2025; 31/05/2025; 31/05/2025; 31/05/2025; 31/05/2025; 31/05/2025; 31/05/2025; 31/05/2025; 31/05/2025; 31/05/2025; 31/05/2025; 31/05/2025; 31/05/2025; 31/05/2025; 31/05/2025; 31/05/2025; 31/05/2025; 31/05/2025; 31/05/2025; 31/05/2025; 31/05/2025; 31/05/2025; 30/05; 31/05/2025; 31/05/2025; 31/05/2025; 31/05/2025; 31/05/2025; 31/05/2025; 31/05/2025; 31/05/2025; 31/05/2025; 31/05/2025; 31/05/2025; 31/05/2025; 31/05/2025; 31/05/2025; 31/05/2025; 31/05/2025; 31/05/2025; 31/05/2025; 31/05/2025; 31/05/2025; 31/05/2025; 31/05/2025; 31/05/2025; 31/05/2025; 31/05/2025; 31/05/2025; 31/05/2025; 31/05/2025; 31/05/2025; 31/05/2025; 31/05/2025; 31/05/2025; 31/05/2025; 31/05/2025; 31/05/2025; 31/05/2025; 31/05/2025; 31/05/2025; 31/05/2025; 31/05/2025; 31/05/2025; 31/05/2025; 31/05/2025; 31/05/2025; 31/05/2025; 31/05/2025; 31/05/2025; 31/05/2025; 31/05/2025; 31/05/2025; 31/05/2025; 31/05/2025; 31/05/2025; 31/05/2025; 31/05/2025; 31/0

<sup>&</sup>lt;sup>2</sup> The ongoing charges are the running costs of the Fund, including distribution and marketing, but excluding transactions costs and performance fees.

# Figure 2: Geographic Allocation (% Fixed Income)<sup>4</sup>

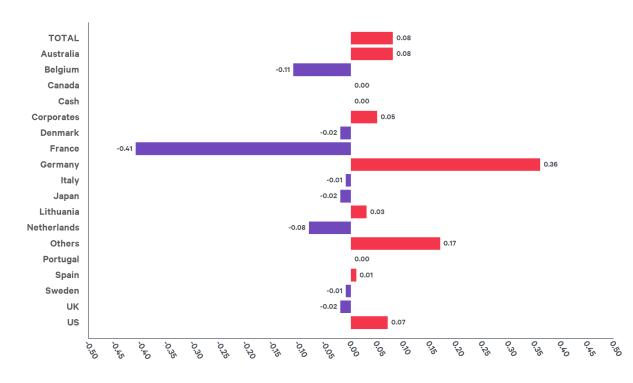


Asia Pacific ex-Japan	1.6%
Europe ex-Eurozone	1.7%
Eurozone	30.2%
Japan	8.9%
North America	41.7%
Other	8.4%
UK	7.5%

#### Table 3: Sector Breakdown<sup>4</sup>

Sector Breakdown		
Corporate	0.11	9.3%
Covered Bonds	0.00	0.0%
Municipal	0.39	5.8%
Sovereign	6.28	79.6%
Supranational	0.12	5.3%

Figure 3: Relative Duration Breakdown (Contribution YRS)<sup>4</sup>



#### Table 4: Share Class Identifiers

Share Class				
IQ EQ Global Bond Fund A Acc (€)	Accumulating	IE00BRJL4B10	BRJL4B1	12/12/2014
Source: IQ-EQ and Bloomberg				

Warning: Past performance is not a reliable guide to future performance. The value of your investment may go down as well as up. This product may be affected by changes in currency exchange rates. This is a marketing communication. This is not a contractually binding document. Please refer to the prospectus and to the KID of the Fund and do not base any final investment decision on this communication alone. The fund is actively managed.

SFDR disclosures and fund documents can be found on our website www.iqeq.com/davy-funds-plc

Our Summary of Investor Rights can be found at our website at: https://iqeq.com/wp-content/uploads/2024/12/November-2024-Update-IQ-EQ-Summary-of-Investor-Rights.pdf

<sup>&</sup>lt;sup>4</sup> Weightings in holdings, geographic allocation and sector allocation are indicative only and may change subject to the discretion of the Fund Manager. Due to rounding, some totals may not equal 100%.

The Fund Factsheet is not intended to be comprehensive and is designed to provide summary information to existing investors in the IQ EQ Global Bond Fund. It does not constitute an offer or solicitation for the purchase or sale of any financial instrument, trading strategy, product or service and does not take into account the investment objectives, knowledge and experience or financial situation of any particular person. Investors should obtain advice based on their own individual circumstances before making an investment decision. Investors should be aware that some of the Directors of the Company (Davy Funds Plc) are also employed by the Investment Manager, Promoter and the Distributor.

Further information in relation to the management of potential conflicts of interest is available upon request. Investors should also read the Prospectus, Supplement and Key Investor Information Document for the Fund prior to making a decision to invest, and for full information on the Fund including fees and risks and conflicts of interest. These documents are available from IQ-EQ, 5th Floor, 76 Sir John Rogerson's Quay, Dublin Docklands, Dublin 2, D02 C9D0, Ireland.

No part of this document is to be reproduced without written permission. While all reasonable care has been given to the preparation of this information, no warranties or representation express or implied are given or liability accepted by IQ-EQ or its affiliates or any directors or employees in relation to the accuracy, fairness or completeness of the information contained herein. Any opinion expressed (including estimates and forecasts) may be subject to change without notice.

© 2025 Morningstar. All Rights Reserved. The information contained herein: (1) is proprietary to Morningstar and/or its content providers; (2) may not be copied or distributed; and (3) is not warranted to be accurate, complete or timely. Neither Morningstar nor its content providers are responsible for any damages or losses arising from any use of this information. Past performance is no guarantee of future results. For more detailed information about Morningstar Rating, including its methodology, please go to:

 $http://corporate.morningstar.com/US/documents/MethodologyDocuments/MethodologyPapers/MorningstarFundRating_Methodology.pdf$ 

**IQ-EQ** 5th Floor, 76 Sir John Rogerson's Quay, Dublin Docklands, Dublin 2, D02 C9D0, Ireland. E assetmanagement@iqeq.com

# www.iqeq.com

Confidential © IQ-EQ 2025

If you are a client of IQ-EQ, this communication has been sent to you as part of our service offering. If you are not a client of IQ-EQ, you can opt out of further similar communications at any stage by emailing iqeqfundmanagement@iqeq.com. The IQ-EQ Privacy Notice can be found at www.iqeq.com/privacy-policy.

IQ EQ Fund Management (Ireland) Limited is regulated by the Central Bank of Ireland. Details about the extent of our authorisation and regulation by the Central Bank of Ireland are available from us upon request.