IQEQ

# IQ EQ Discovery Equity Fund

# Monthly Factsheet October 2024

# Key Facts (at 31st October 2024 )

Inception	12/12/2014
Aum	10.3 million
Legal Status	UCITS
Number Of Holdings	44
Benchmark	MSCI World SMID Cap Index
Dealing Day	Daily - All orders must be received by 16.00 p.m. (Irish time) one Business Day immediately preceding the relevant Dealing Day.
Registered For Sale	IE, UK
Share Classes	A, M, Q
PRIIPs Ongoing Charge <sup>2</sup>	1.07%, 1.15%, 1.15%
Share Class Currencies	EUR, GBP
Initial Charge	0%

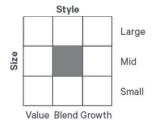
Portfolio Management Team



Chantal Brennan Portfolio Manager MA,MSc,BA ASIP, CEEFAS Industry Start: 1994 IQ-EQ Start: 2014

The Fund is actively managed and is not managed in reference to a benchmark. However, the Fund's performance may be measured against the MSCI World SMID Index. The Fund does not operate any form of target to outperform a benchmark index.

#### Morningstar Style Box™



Source: IQ-EQ and Morningstar as at 31/10/2024

#### Fund Objective<sup>1</sup>

The investment objective of the IQ EQ Discovery Equity Fund ('the Fund') is to achieve long-term capital growth by investing in a diversified portfolio of small and medium-sized companies which demonstrate growth potential coupled with quality characteristics. Risk is reduced through investing across a broad range of sectors and regions.

This Fund is managed by IQ EQ Fund Management (Ireland) Limited ("IQ-EQ") (formerly Davy Global Fund Management Limited).

Figure 1: Performance for IQ EQ Discovery Equity Fund as at 31st October 2024



Source: IQ-EQ and Northern Trust. Performance chart refers to IQ EQ Discovery Equity Fund A Acc (€) net of fees.

#### Table 1: Performance for IQ EQ Discovery Equity Fund (Net of Fees as at 31 10 2024)<sup>3</sup>

	, , ,	-			-	
Rolling Fund Performance						
IQ EQ Discovery Equity Fund A Acc (€)	358.62	-1.9%	-0.3%	3.1%	-4.8%	4.6%
MSCI World SMID Cap Index (€)	-	0.1%	0.8%	11.5%	2.9%	8.6%
IQ EQ Discovery Equity Fund M Acc (£)	2.09	-0.5%	0.0%	0.4%	-4.9%	4.1%
IQ EQ Discovery Equity Fund Q Inc (£)	1.90	-0.4%	-0.8%	-0.5%	-5.8%	3.0%
MSCI World SMID Cap Index (£)	-	1.6%	1.1%	8.6%	2.9%	8.2%

#### Table 2: Calendar Year Performance (Net of fees)<sup>3</sup>

Calendar Year Performance					
IQ EQ Discovery Equity Fund A Acc (€)	9.4%	-26.0%	27.5%	9.9%	32.9%
MSCI World SMID Cap Index (€)	11.7%	-13.6%	25.6%	6.2%	29.2%
IQ EQ Discovery Equity Fund M Acc (£)	6.8%	-21.9%	19.5%	16.0%	25.4%
IQ EQ Discovery Equity Fund Q Inc (£)	5.7%	-22.7%	18.3%	14.5%	23.1%
MSCI World SMID Cap Index (£)	9.1%	-8.7%	17.8%	12.2%	21.9%

Source: IQ-EQ and Bloomberg net of fees

On 19th April 2013, the previously proposed changes to the fund strategy were implemented. For more information please contact IQ-EQ.

The Fund was launched on 12th December 2014 as the Davy Discovery Equity Fund. The change of name to IQ EQ Discovery Equity Fund came into effect on 1st May 2024. The past performance chart reflects past performance data relating to the Davy Discovery Equity Fund (non-UCITS) which merged with the then Davy Discovery Equity Fund (UCITS) (the "Merger"). Prior to the Merger, when the Fund was not authorised as a UCITS, the investment policy, strategy and portfolio composition were largely the same. In the circumstances, the past performance data included in this document are believed to be an appropriate reference for investors.

Warning: Past performance is not a reliable guide to future performance. The value of your investment may go down as well as up. This product may be affected by changes in currency exchange rates. This is a marketing communication. This is not a contractually binding document. Please refer to the prospectus and to the KID of the Fund and do not base any final investment decision on this communication alone. The fund is actively managed. SFDR disclosures can be found on our website www.iqeq.com/davy-funds-plc

<sup>1</sup> There is no guarantee the Fund will meet its objective.

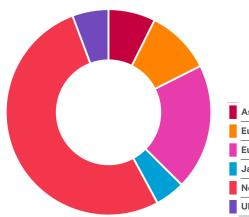
<sup>2</sup> The ongoing charges are the running costs of the Fund, including distribution and marketing, but excluding transactions costs and performance fees.

<sup>3</sup> The benchmark index shown above does not include fees or operating expenses and you cannot invest in it.

1M: 30/09/2024 - 31/10/2024 ; 5M: 31/07/2024 - 31/10/2024 ; YTD: 31/12/2023 - 31/10/2024 ; 3YR: 31/10/2024 ; 5YR: 31/10/2019 - 31/10/2024 ; 5YR: 31/10/2019 - 31/10/2024 ; 5YR: 31/10/2024 ; 5YR

2019: 01/01/2019 - 31/12/2019 ; 2020: 01/01/2020 - 31/12/2020 ; 2021: 01/01/2021 - 31/12/2021 ; 2022: 01/01/2022 - 31/12/2022 ; 2023: 01/01/2023 - 31/12/2023

# **Figure 2:** Geographic Allocation (% Equity)<sup>4</sup>

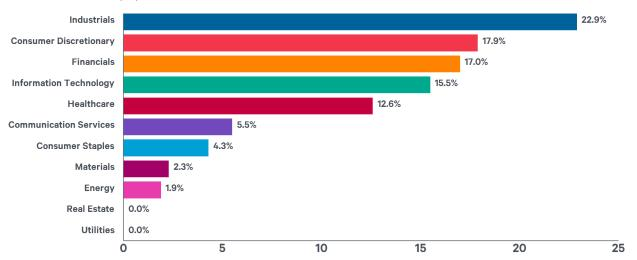


Asia Pacific ex-Japan	7.4%
Europe ex-Eurozone	10.2%
Eurozone	19.8%
Japan	4.7%
North America	52.2%
UK	5.7%

Ta	ble	3:	Hol	Iding	154

RATIONAL AG	3.7
PINNACLE FINL PARTNERS INC	3.6
ALLEGION PLC	3.5
DESCARTES SYSTEMS GROUP INC	3.5
MASCO CORP	3.5
BADGER METER INC	3.4
BLOCK H & R INC	3.3
SINGAPORE EXCHANGE LTD	3.0
CAPCOM CO LTD	2.8
OWENS CORNING	2.8

# Figure 3: Sector Allocation (% Equity)<sup>4</sup>



#### Table 4: Share Class Identifiers

IQ EQ Discovery Equity Fund A Acc (€)	Accumulating	IE00BRJL3F82	BRJL3F8	12/12/2014
IQ EQ Discovery Equity Fund B Acc (€)	Accumulating	IE00BRJL3H07	BRJL3H0	12/12/2014
IQ EQ Discovery Equity Fund L Acc (£)	Accumulating	IE00BWD1Z317	BWD1Z31	25/05/2015
IQ EQ Discovery Equity Fund M Acc (£)	Accumulating	IE00BD8R7T10	BD8R7T1	19/01/2016
IQ EQ Discovery Equity Fund Q Inc (£)	Distributing	IE00BD8R7X55	BD8R7X5	19/01/2016

Source: IQ-EQ and Bloomberg

Warning: Past performance is not a reliable guide to future performance. The value of your investment may go down as well as up. This product may be affected by changes in currency exchange rates. This is a marketing communication. This is not a contractually binding document. Please refer to the prospectus and to the KID of the Fund and do not base any final investment decision on this communication alone. The fund is actively managed. SFDR disclosures can be found on our website www.iqeq.com/davy-funds-plc

<sup>4</sup> Weightings in holdings, geographic allocation and sector allocation are indicative only and may change subject to the discretion of the Fund Manager. Due to rounding, some totals may not equal 100%.

The Fund Factsheet is not intended to be comprehensive and is designed to provide summary information to existing investors in the IQ EQ Discovery Equity Fund. It does not constitute an offer or solicitation for the purchase or sale of any financial instrument, trading strategy, product or service and does not take into account the investment objectives, knowledge and experience or financial situation of any particular person. Investors should obtain advice based on their own individual circumstances before making an investment decision. Investors should be aware that some of the Directors of the Company (Davy Funds PIc) are also employed by the Investment Manager, Promoter and the Distributor.

Further information in relation to the management of potential conflicts of interest is available upon request. Investors should also read the Prospectus, Supplement and Key Investor Information Document for the Fund prior to making a decision to invest, and for full information on the Fund including fees and risks and conflicts of interest. These documents are available from IQ-EQ, 5th Floor, 76 Sir John Rogerson's Quay, Dublin Docklands, Dublin 2, D02 C9D0, Ireland.

No part of this document is to be reproduced without written permission. While all reasonable care has been given to the preparation of this information, no warranties or representation express or implied are given or liability accepted by IQ-EQ or its affiliates or any directors or employees in relation to the accuracy, fairness or completeness of the information contained herein. Any opinion expressed (including estimates and forecasts) may be subject to change without notice.

MSCI Inc. (MSCI). Without prior written permission of MSCI, this information and any other MSCI intellectual property may not be reproduced, disseminated or used to create any financial products, including any indices. This information is provided on an 'as is' basis. The user assumes the entire risk of any use made of this information. MSCI, its affiliates and any third party involved in, or related to, computing or compiling the information hereby expressly disclaim all warranties of originality, accuracy, completeness, merchantability or fitness for a particular purpose with respect to any of this information. Without limiting any of the foregoing, in no event shall MSCI, any of its affiliates or any third party involved in, or related to, computing or compiling the information have any liability for any damages of any kind. MSCI and the MSCI indexes are services marks of MSCI and its affiliates.

© 2024 Morningstar. All Rights Reserved. The information contained herein: (1) is proprietary to Morningstar and/or its content providers; (2) may not be copied or distributed; and (3) is not warranted to be accurate, complete or timely. Neither Morningstar nor its content providers are responsible for any damages or losses arising from any use of this information. Past performance is no guarantee of future results. For more detailed information about Morningstar Rating, including its methodology, please go to:

 $http://corporate.morningstar.com/US/documents/MethodologyDocuments/MethodologyPapers/MorningstarFundRating_Methodology.pdf$ 

IQ-EQ 5th Floor, 76 Sir John Rogerson's Quay, Dublin Docklands, Dublin 2, D02 C9D0, Ireland. E assetmanagement@igeg.com

www.iqeq.com

Confidential © IQ-EQ 2024

If you are a client of IQ-EQ, this communication has been sent to you as part of our service offering. If you are not a client of IQ-EQ, you can opt out of further similar communications at any stage by emailing igegfundmanagement@igeq.com. The IQ-EQ Privacy Notice can be found at www.igeq.com/privacy-policy.

IQ EQ Fund Management (Ireland) Limited is regulated by the Central Bank of Ireland. In Luxembourg, IQ EQ Fund Management (Ireland) Limited is authorised by the Central Bank of Ireland and is subject to limited regulation by the Commission de Surveillance du Secteur Financier. Details about the extent of our authorisation and regulation by the Central Bank of Ireland and the Commission de Surveillance du Secteur Financier are available from us upon request.